



BNZ-BusinessNZ PMI

BNZ-BusinessNZ PMI is a monthly survey of the manufacturing sector providing an early indicator of activity levels. A PMI reading above 50 points indicates manufacturing activity is expanding; below 50 indicates it is contracting. The main PMI and sub-index results are seasonally adjusted.



End of year cheer

BNZ - BusinessNZ PMI for December 2014

- The BNZ-BusinessNZ seasonally adjusted PMI for December stood at 57.7, which was 2.1 points higher than the previous month, and still showing solid expansion. The PMI averaged 56.0 for 2014, which was exactly the same as 2013. The sector has now been in expansion for 27 consecutive months.
- Despite the pick-up in expansion, four of the five seasonally adjusted main diffusion indices were in expansion during December. New orders and production (62.0 and 61.7 respectively) led the way during the last month of 2014, with both returning to post-60 point values. Deliveries (58.7) rose for the second consecutive month, while finished stocks (50.4) dropped to its lowest value since August. Employment (49.4) was in slight decline, ending a 14 month expansion streak.
- Three of the four regions were in expansion during December, with mixed results across the country. In the North Island, the *Northern* region (56.9) fell back from 62.0 in November, while the *Central* region (49.3) experienced contraction for the first time since August. In the South Island, the *Canterbury/Westland* region (60.0) experienced its third consecutive 60+ point value, while the *Otago-Southland* region (66.0) built on its November result.
- Manufacturing by industry sub-groups were mostly positive during December. Food, beverage & tobacco manufacturing (69.4) remained strong given the time of year, while machinery & equipment manufacturing (56.6) continued to show healthy levels of activity. Metal product manufacturing (54.7) dipped slightly from November in terms of expansion levels, while petroleum, coal, chemical & associated product manufacturing (52.5) also experienced a drop.
- The proportion of positive comments for December (64.3%) was up on November (61.4%), but still lower than October's (68.7%). Globally, the JPMorgan Global Manufacturing PMI stood at 51.6 for December, which was its lowest result since August 2013.

Inside BNZ Commentary this Month (page 3)
BNZ Senior Economist, Doug Steel, discusses the latest PMI and QSBO business survey results. Expanding output is putting pressure on existing capacity with associated positive intentions to invest in plant and machinery. And despite a flat PMI employment reading in December, manufacturers' employment intentions in the QSBO are at their highest since 2004.

The BNZ - BusinessNZ Performance of Manufacturing Index is a monthly survey of the manufacturing sector providing an early indicator of activity levels. A PMI reading above 50 points indicates manufacturing activity is expanding; below 50 indicates it is contracting. The main PMI and sub-index results are seasonally adjusted.

HIGHLIGHTS

Seasonally-adjusted December PMI expansion levels rise from the previous month.

Four of the five main indices were again in expansion, led by new orders and production.

Unadjusted regional activity was expansionary across most parts of the country.

Next BNZ - BusinessNZ PMI: 12 February 2015

SPONSOR STATEMENT

BNZ is delighted to be associated with the Performance of Manufacturing Index (PMI) and BusinessNZ. This association brings together the significant experience of leading business advocacy body BusinessNZ, and business finance specialist BNZ. We look forward to continuing our association with BusinessNZ and associated regional organisations, and to playing our part in the ongoing development of the New Zealand manufacturing sector.

BNZ (www.research.bnz.co.nz)



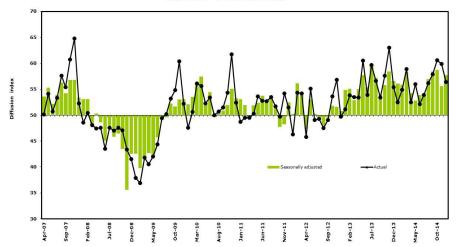


BNZ-BusinessNZ PMI

BNZ-BusinessNZ PMI is a monthly survey of the manufacturing sector providing an early indicator of activity levels. A PMI reading above 50 points indicates manufacturing activity is expanding; below 50 indicates it is contracting. The main PMI and sub-index results are seasonally adjusted.



BNZ - BusinessNZ Performance of Manufacturing Index Time Series (Apr 2007 - December 2014)



December time series tables

National Indexes	Dec 2009	Dec 2010	Dec 2011	Dec 2012	Dec 2013	Dec 2014
BNZ - BusinessNZ PMI (s.a.)	53.1	53.2	52.4	50.8	56.6	57.7
Production (s.a.)	54.5	53.2	51.5	53.3	57.5	61.7
Employment (s.a.)	48.8	50.8	52.7	48.9	55.6	49.4
New Orders (s.a.)	57.0	54.7	53.4	49.9	60.9	62.0
Finished Stocks (s.a.)	47.5	51.6	52.5	50.0	49.2	50.4
Deliveries (s.a.)	52.5	54.8	51.7	51.5	52.8	58.7

National Indexes	Dec 2009	Dec 2010	Dec 2011	Dec 2012	Dec 2013	Dec 2014
BNZ - BusinessNZ PMI (s.a.)	53.1	53.2	52.4	50.8	56.6	57.7
Northern	52.6	51.9	51.9	48.4	60.1	56.9
Central	51.7	53.1	42.7	46.3	48.8	49.3
Canterbury/Westland	52.2	48.4	54.2	53.4	49.9	60.0
Otago/Southland	52.2	61.3	65.6	60.0	58.3	66.0

(s.a. denotes seasonally adjusted)

The BNZ - BusinessNZ PMI contains data obtained through BusinessNZ's regional organisations:



Northern (Employers and Manufacturers Association - Northern): Northland, Auckland, Waikato, Bay of Plenty



<u>Central</u> (Business Central): Gisborne, Hawke's Bay, Taranaki, Manawatu, Wanganui, Wellington, Nelson, Tasman



<u>Canterbury/Westland</u> (Canterbury Employers Chamber of Commerce): Canterbury, Marlborough, West Coast



<u>Otago/Southland</u> (Otago Southland Employers Association): Otago, Southland.

Manufacturing Snapshot



22 January 2015

Economic expansion

Stagflation is the economic term used for an economy with no growth and high inflation; think of NZ in the 1970s and 1980's. We have the exact opposite of that at present. NZ's economic expansion is in good heart. We estimate the economy grew 3.5% through 2014 and anticipate 3.2% through 2015. There is nothing in today's PMI survey or Tuesday's NZIER Quarterly Survey of Business Opinion (QSBO) to alter that view. Economy wide business confidence sits at +23, with manufacturers' confidence at +18. While business confidence is above average, so too is activity growth, and new orders buoyant. Meanwhile, CPI inflation looks set to be very low over coming quarters.

Output, capacity and investment

Manufacturing is part of the expansion, with recent output growth looking particularly strong. The PMI production index has been strong over recent months, even poking back up above the 60 mark in December. The QSBO results agree with the notion of a rise in output into the end of 2014. Moreover, the manufacturers responding to the QSBO anticipate more gains over the coming quarter. Production increases are putting pressure on capacity. Capacity utilisation rates have pushed further above average and the share of manufacturers' reporting capacity as the single factor most limiting their ability to increase turnover has increased to its highest level since 2004. No wonder that plant and machinery investment intentions remain strong.

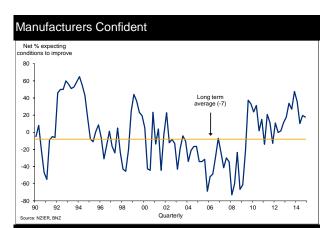
Employment

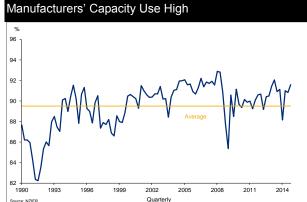
NZ employment indicators are generally strong at present. We are not concerned about a flat PMI employment reading for December, given it follows many months of strong expansion. The three month average remains firmly expansive, a view supported by the QSBO result for the past quarter (although it follows a weak previous quarter). Importantly, manufacturers' employment intentions in the QSBO for the coming quarter have lifted to their highest level since 2004. It fits with rising production and pressure on existing capacity. The trick might be in finding the required staff with manufacturers' reporting difficulty in finding labour – both skilled and unskilled. It all provides a positive backdrop heading into the official Q4 labour market figures due on 4 February.

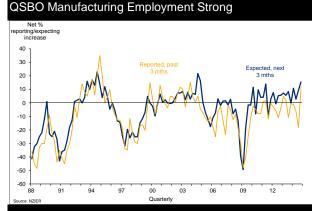
Domestic Demand and Exports

It is worth noting manufacturers' expectations for domestic and export sales. Both are still positive, but not as much as before. This was a softer looking part of the QSBO regards the manufacturing sector, amid a generally positive survey both for the sector and the economy as a whole.

doug steel@bnz.co.nz









Contact Details

BN7 Research

Stephen Toplis

Head of Research +(64 4) 474 6905 **Craig Ebert**

Senior Economist +(64 4) 474 6799 **Doug Steel**

Senior Economist +(64 4) 474 6923 **Kymberly Martin**

Senior Market Strategist +(64 4) 924 7654

Raiko Shareef

Currency Strategist +(64 4) 924 7652

Main Offices

Wellington

60 Waterloo Quay Private Bag 39806 Wellington Mail Centre Lower Hutt 5045 New Zealand Phone: +(64 4) 473 3791

FI: 0800 283 269 Fax: +(64 4) 474 6266 **Auckland**

80 Queen Street Private Bag 92208 Auckland 1142 New Zealand

Phone: +(64 9) 976 5762 Toll Free: 0800 081 167 Christchurch

81 Riccarton Road PO Box 1461 Christchurch 8022 New Zealand

Phone: +(64 3) 353 2219 Toll Free: 0800 854 854

National Australia Bank

Peter Jolly

Global Head of Research +(61 2) 9237 1406 Alan Oster

Group Chief Economist +(61 3) 8634 2927

Ray Attrill

Global Co-Head of FX Strategy +(61 2) 9237 1848

Skye Masters

Head of Interest Rate Strategy +(61 2) 9295 1196

Wellington

Foreign Exchange +800 642 222 Fixed Income/Derivatives +800 283 269

Sydney

Foreign Exchange +(61 2) 9295 1100 Fixed Income/Derivatives +(61 2) 9295 1166

London

Foreign Exchange +(44 20) 7796 3091 Fixed Income/Derivatives +(44 20) 7796 4761 **New York**

Foreign Exchange +1 212 916 9631 Fixed Income/Derivatives +1 212 916 9677

Hong Kong

Foreign Exchange +(85 2) 2526 5891 Fixed Income/Derivatives +(85 2) 2526 5891

ANALYST DISCLAIMER: The person or persons named as the author(s) of this report hereby certify that the views expressed in the research report accurately reflect their personal views about the subject securities and issuers and other subject matters discussed. No part of their compensation was, is, or will be, directly or indirectly, related to the specific recommendations or views expressed in the research report. Research analysts responsible for this report receive compensation based upon, among other factors, the overall profitability of the Markets Division of National Australia Bank Limited, a member of the National Australia Bank Group ("NAB"). The views of the author(s) do not necessarily reflect the views of NAB and are subject to change without notice. NAB may receive fees for banking services provided to an issuer of securities mentioned in this report. NAB, its affiliates and their respective officers, and employees, including persons involved in the preparation or issuance of this report (subject to the policies of NAB), may also from time to time maintain a long or short position in, or purchase or sell a position in, hold or act as advisors, brokers or commercial bankers in relation to the securities (or related securities and financial instruments), of companies mentioned in this report. NAB or its affiliates may engage in these transactions in a manner that is inconsistent with or contrary to any recommendations made in this report.

NEW ZEALAND DISCLAIMER: This publication has been provided for general information only. Although every effort has been made to ensure this publication is accurate the contents should not be relied upon or used as a basis for entering into any products described in this publication. Bank of New Zealand strongly recommends readers seek independent legal/financial advice prior to acting in relation to any of the matters discussed in this publication. Neither Bank of New Zealand nor any person involved in this publication accepts any liability for any loss or damage whatsoever may directly or indirectly result from any advice, opinion, information, representation or omission, whether nealigent or otherwise, contained in this publication.

US DISCLAIMER: If this document is distributed in the United States, such distribution is by nabSecurities, LLC. This document is not intended as an offer or solicitation for the purchase or sale of any securities, financial instrument or product or to provide financial services. It is not the intention of nabSecurities to create legal relations on the basis of information provided herein.

National Australia Bank Limited is not a registered bank in New Zealand.

research.bnz.co.nz Page 2