### RESEARCH

# **Manufacturing Snapshot**

#### 16 August 2019



#### The PMI

For the first time in 82 months, New Zealand's Performance of Manufacturing Index (PMI) has dipped into contractionary territory. Then again, its seasonally adjusted reading of 48.2 for July was no great surprise, given the sector's adverse inventory dynamics we noted over recent months. Of course, July's result is no dead-set that the economy at large is contracting, even growing poorly. The PMI was down in this area in 2011 and 2012, only for annual GDP growth to trundle along near 2%. And GDP growth was closer to 3% when the PMI slumped to 44.3, way back in 2005. Nevertheless, the shrinkage in July's PMI is certainly something to take note of.

#### **Orders**

The worry around the latest NZ PMI is compounded by its detail. Notably, new orders weakened a lot. This sub-index dropped to a seasonally adjusted 48.9 in July, from 52.4 in June (the long-term average being 55.1). A lack of orders also clearly cropped up in respondents' anecdotal feedback in the PMI survey (along with ongoing concern about the impact of government policy). However, it was not clear how much of this weakening in new orders was globally driven or domestic. By industry, only two (Petro-Chemical, and Machinery and Equipment) of the nine managed to show expansion. By size, the largest firms appeared to be suffering by far the most. And by region, all four main zones were below the breakeven mark of 50.

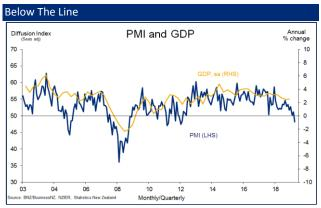
## **Employment**

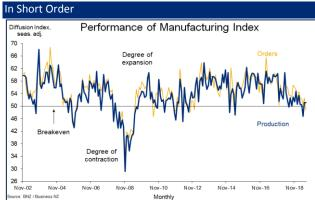
It wasn't as if manufacturing output itself was falling. Indeed, the PMI index on production kept its head above water in July, with a steady, albeit slow, 51.1. However, there was definitely something coming unstuck with respect to hiring. The PMI index on employment, having already gone contractionary in May (48.3) and June (47.2), really hit the skids in July with a reading of 42.6. This level was drawing parallels with the times of the 2008/09 recession. What this means for the next employment data, however, is a moot point. The Q2 Household Labour Force Survey – as robust as it was overall – already had a sizable drop in manufacturing jobs embedded within it.

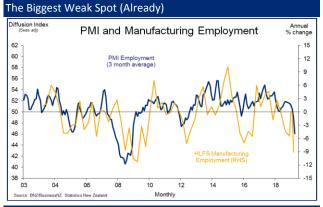
#### Wages

Interestingly, these signals of weakness in manufacturing jobs have not coincided with dissipating wage inflation in the industry. In fact, the opposite is occurring. The Q2 Quarterly Employment Survey, for example, registered a pick-up in annual wage inflation, with average hourly earnings in the sector running at 4.5%. The Labour Cost Index showed annual inflation of 2.2%, from 2.1%. Manufacturing is, arguably, more prone than most to the impact of the strongly rising minimum wage. However, whether this helps to explain the recent trends in the industry's wages versus employment is difficult to know.

craig\_ebert@bnz.co.nz











# **Contact Details**

## **BNZ Research**

**Stephen Toplis** Head of Research

+64 4 474 6905

Craig Ebert Senior Economist +64 4 474 6799 **Doug Steel** Senior Economist +64 4 474 6923 **Jason Wong** Senior Markets Strategist +64 4 924 7652 Nick Smyth Interest Rates Strategist +64 4 924 7653

# **Main Offices**

Wellington

Level 4, Spark Central 42-52 Willis Street Private Bag 39806 Wellington Mail Centre Lower Hutt 5045 New Zealand Toll Free: 0800 283 269 **Auckland** 

80 Queen Street Private Bag 92208 Auckland 1142 New Zealand

Toll Free: 0800 283 269

Christchurch

111 Cashel Street Christchurch 8011 New Zealand

Toll Free: 0800 854 854

National Australia Bank

**Ivan Colhoun** 

Global Head of Research +61 2 9237 1836 **Alan Oster** 

Group Chief Economist +61 3 8634 2927 **Ray Attrill** 

Head of FX Strategy +61 2 9237 1848 Skye Masters

Head of Fixed Income Research +61 2 9295 1196

Wellington

Foreign Exchange +800 642 222 Fixed Income/Derivatives +800 283 269

**Sydney** 

Foreign Exchange +61 2 9295 1100 Fixed Income/Derivatives +61 2 9295 1166

London

Foreign Exchange +44 20 7796 3091 Fixed Income/Derivatives +44 20 7796 4761 **New York** 

Foreign Exchange +1 212 916 9631 Fixed Income/Derivatives +1 212 916 9677

**Hong Kong** 

Foreign Exchange +85 2 2526 5891 Fixed Income/Derivatives +85 2 2526 5891

Analyst Disclaimer: The Information accurately reflects the personal views of the author(s) about the securities, issuers and other subject matters discussed, and is based upon sources reasonably believed to be reliable and accurate. The views of the author(s) do not necessarily reflect the views of the NAB Group. No part of the compensation of the author(s) was, is, or will be, directly or indirectly, related to any specific recommendations or views expressed. Research analysts responsible for this report receive compensation based upon, among other factors, the overall profitability of the Global Markets Division of NAB.

NAB maintains an effective information barrier between the research analysts and its private side operations. Private side functions are physically segregated from the research analysts and have no control over their remuneration or budget. The research functions do not report directly or indirectly to any private side function. The Research analyst might have received help from the issuer subject in the research report.

New Zealand: This publication has been provided for general information only. Although every effort has been made to ensure this publication is accurate the contents should not be relied upon or used as a basis for entering into any products described in this publication. To the extent that any information or recommendations in this publication constitute financial advice, they do not take into account any person's particular financial situation or goals. Bank of New Zealand strongly recommends readers seek independent legal/financial advice prior to acting in relation to any of the matters discussed in this publication. Neither Bank of New Zealand nor any person involved in this publication accepts any liability for any loss or damage whatsoever may directly or indirectly result from any advice, opinion, information, representation or omission, whether negligent or otherwise, contained in this publication. National Australia Bank Limited is not a registered bank in New Zealand.

USA: If this document is distributed in the United States, such distribution is by nabSecurities, LLC. This document is not intended as an offer or solicitation for the purchase or sale of any securities, financial instrument or product or to provide financial services. It is not the intention of nabSecurities to create legal relations on the basis of information provided herein.

bnz.co.nz/research Page 2