RESEARCH

Services Landscape

18 October 2021

Doing it tough

Not surprisingly, New Zealand's service sector continues to show substantial pain as COVID alert level restrictions linger. The pain is by no means uniform across various segments but is all too obvious in the headline figures. While some easing in restrictions saw the Performance of Services Index (PSI) lift to 46.9 in September, from August's extremely ugly 35.4, it remains materially below the breakeven 50 mark and even further below its long-term average of 53.9. This contrasts with last week's Performance of Manufacturing Index that managed to stabilise, even expand a bit, at 51.5, in September. Together, it reinforces our view that Q3 GDP will show a very large contraction (perhaps around 7% in the quarter).

Reality versus expectations

Today's below average PSI also contrasts with other surveys that often ask about expectations or general confidence (which seem to be holding up ok). The PSI is a survey of outcomes and thus reflects the difficult trading conditions that many have encountered. For evidence. look no further than the PSI's activity/sales component. Yes, September's 45.3 is much better than August's 25.5 shocker, but it indicates contraction and is nearly a full 10 points below its 55.2 norm. Similarly, new orders rose to 47.5 (still well below par) in September from August's 32.3. Subdued new orders warn against expecting too much of a bounce in coming months. Of course, the spread of COVID, vaccination rates, and any restriction changes will have a very large bearing on that. Weakness in supplier deliveries highlight ongoing significant supply side issues.

Much variation

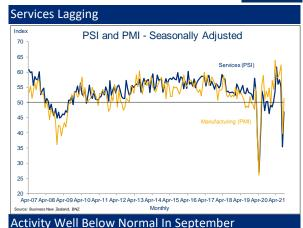
Unadjusted PSI readings show very large variations across various segments. By industry, Accommodation, Cafes & Restaurants, Cultural, Recreational & Personal, and Retail Trade saw the weakest readings in September. On the positive side, Communication is a clear standout with Property and Business services also going forward. By region, no surprise to see Northern the weakest (at 41.2), given it has faced the tightest and longest restrictions. Otago/Southland is also very weak, likely linked to the lack of Northern travellers. Central was positive at 51.8.

Employment robust

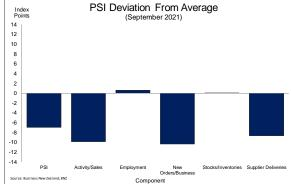
The key positive in September's PSI is employment, lifting to an above average 52.0 from August's 49.3. This seems consistent with firms expecting activity to bounce once restrictions are eased, fiscal support from government, and a reluctance to let staff go. It bodes well for the official labour market statistics to hold up (perhaps very) well in Q3, even with a huge decline in GDP.

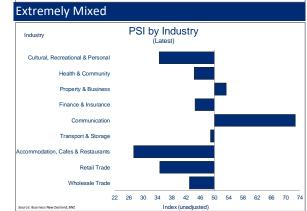
doug_steel@bnz.co.nz

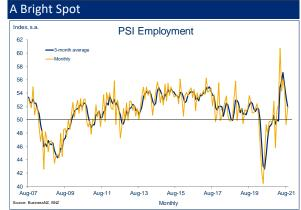




PSI Deviation From Average (September 2021)







Page 1

Services Landscape 18 October 2021

Contact Details

BNZ Research

Stephen Toplis Head of Research

+64 4 474 6905

Craig Ebert Senior Economist +64 4 474 6799 **Doug Steel**

Senior Economist +64 4 474 6923 **Jason Wong**

Senior Markets Strategist +64 4 924 7652

Nick Smyth

Senior Interest Rates Strategist

+64 4 924 7653

Main Offices

Wellington

Level 4, Spark Central 42-52 Willis Street Private Bag 39806 Wellington Mail Centre Lower Hutt 5045

New Zealand

Toll Free: 0800 283 269

Auckland

80 Queen Street Private Bag 92208 Auckland 1142 New Zealand

Toll Free: 0800 283 269

Christchurch

111 Cashel Street Christchurch 8011 New Zealand

Toll Free: 0800 854 854

National Australia Bank

Global Head of Research

Ivan Colhoun

+61 2 9237 1836

Alan Oster

Group Chief Economist +61 3 8634 2927 **Ray Attrill**

Head of FX Strategy +61 2 9237 1848 **Skye Masters**

Head of Fixed Income Research

+61 2 9295 1196

Wellington

Foreign Exchange +800 642 222

Fixed Income/Derivatives +800 283 269

Sydney

Foreign Exchange +61 2 9295 1100 Fixed Income/Derivatives +61 2 9295 1166

London

Foreign Exchange +44 20 7796 3091 Fixed Income/Derivatives +44 20 7796 4761 **New York**

Foreign Exchange +1 212 916 9631 Fixed Income/Derivatives +1 212 916 9677

Hong Kong

Foreign Exchange +85 2 2526 5891 Fixed Income/Derivatives +85 2 2526 5891

This document has been produced by Bank of New Zealand (BNZ). BNZ is a registered bank in New Zealand and is only authorised to offer products and services to customers in New Zealand.

Analyst Disclaimer: The Information accurately reflects the personal views of the author(s) about the securities, issuers and other subject matters discussed, and is based upon sources reasonably believed to be reliable and accurate. The views of the author(s) do not necessarily reflect the views of the NAB Group. No part of the compensation of the author(s) was, is, or will be, directly or indirectly, related to any specific recommendations or views expressed. Research analysts responsible for this report receive compensation based upon, among other factors, the overall profitability of the Global Markets Division of NAB.

NAB maintains an effective information barrier between the research analysts and its private side operations. Private side functions are physically segregated from the research analysts and have no control over their remuneration or budget. The research functions do not report directly or indirectly to any private side function. The Research analyst might have received help from the issuer subject in the research report.

New Zealand: The information in this publication is provided for general information purposes only, and is a summary based on selective information which may not be complete for your purposes. This publication does not constitute any advice or recommendation with respect to any matter discussed in it, and its contents should not be relied on or used as a basis for entering into any products described in it. Bank of New Zealand recommends recipients seek independent advice prior to acting in relation to any of the matters discussed in this publication.

Any statements as to past performance do not represent future performance, and no statements as to future matters are guaranteed to be accurate or reliable.

Neither Bank of New Zealand nor any person involved in this publication accepts any liability for any loss or damage whatsoever which may directly or indirectly result from any advice, opinion, information, representation or omission, whether negligent or otherwise, contained in this publication.

USA: If this document is distributed in the United States, such distribution is by nabSecurities, LLC. This document is not intended as an offer or solicitation for the purchase or sale of any securities, financial instrument or product or to provide financial services. It is not the intention of nabSecurities to create legal relations on the basis of information provided herein.

www.bnz.co.nz/research